

Contents:



MOORISH CASTLE ESTATE RESIDENTIAL DEVELOPMENT 2 3 4 4.1 4.2 4.3 4.4 4.5 4.6 5 5.1 5.2 5.3 5.4 5.5 5.6

INTRODUCTION :

LOCATION PLAN :

SITE PLAN :

CONTEXTUAL VIEWS :

VIEW 01. FROM FRONTIER AS EXISTING VIEW 02. FROM FRONTIER AS PROPOSED VIEW 03. FROM EUROPORT ROAD AS EXISTING VIEW 04. FROM EUROPORT ROAD AS PROPOSED VIEW 05. FROM WEST PLACE OF ARMS AS EXISTING VIEW 06. FROM WEST PLACE OF ARMS AS PROPOSED

STUDY VIEWS OF A TYPICAL BUILDING :

VIEW 07. PERSPECTIVE AS EXISTING VIEW 08. PERSPECTIVE AS PROPOSED VIEW 09. ELEVATION 1 [FRONT] AS EXISTING VIEW 10. ELEVATION 1 [FRONT] AS PROPOSED VIEW 11. ELEVATION 2 [REAR] AS EXISTING VIEW 12. ELEVATION 2 [REAR] AS PROPOSED





INTRODUCTION 1

This document has been prepared by WSRM as part of a conceptual study looking at the refurbishment of the existing residential buildings at Moorish Castle, incorporating improvements such as the introduction of lifts and treatment to existing facades.

This Report is a work in progress document and these latest proposals are a direct response to the brief and Client instructions. Other options were explored to look at alternative solutions as part of the concept design development which were submitted as separate documents.

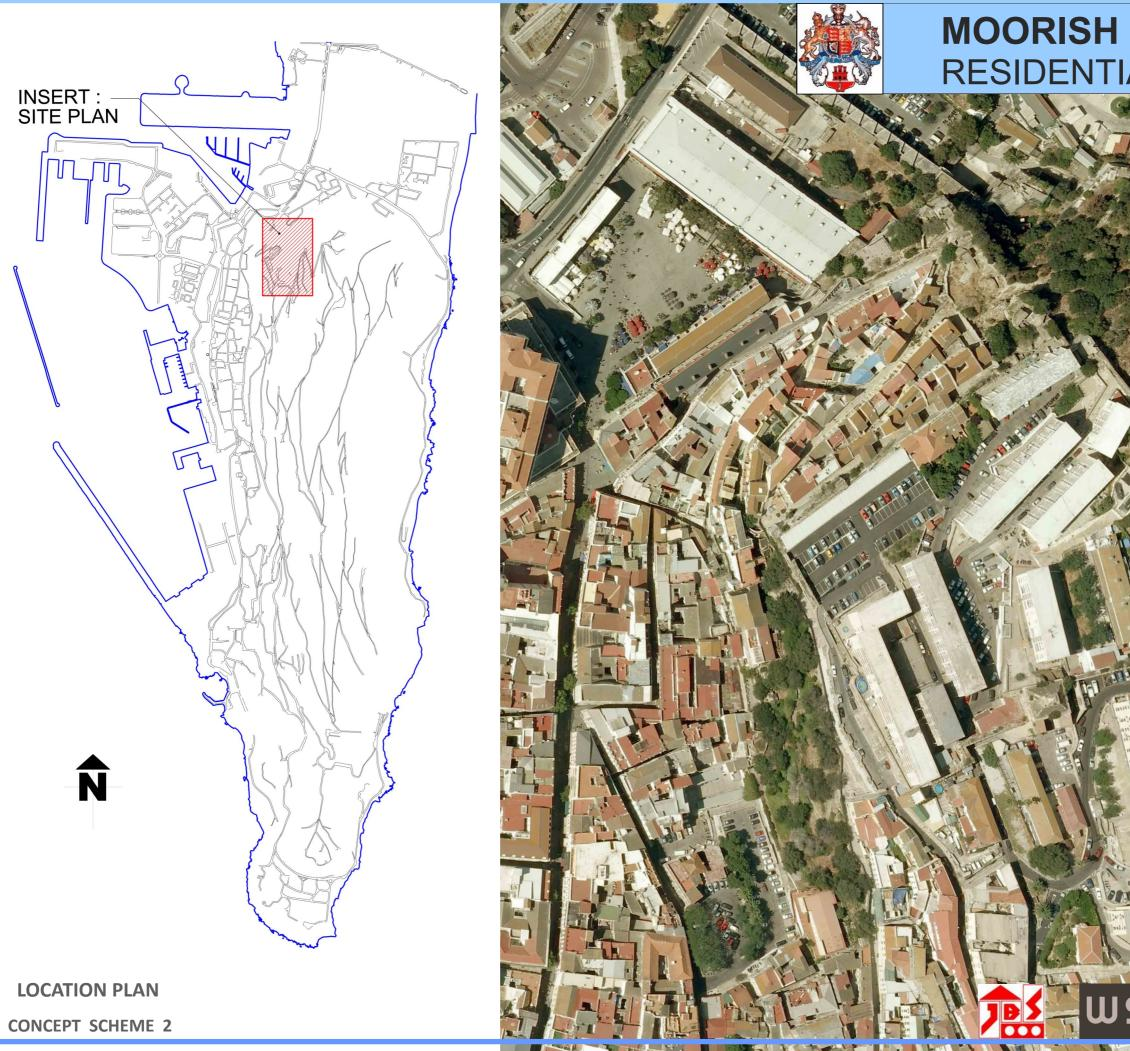
WSRM architects

1.2.20 EUROTOWERS PO BOX 474 GIBRALTAR

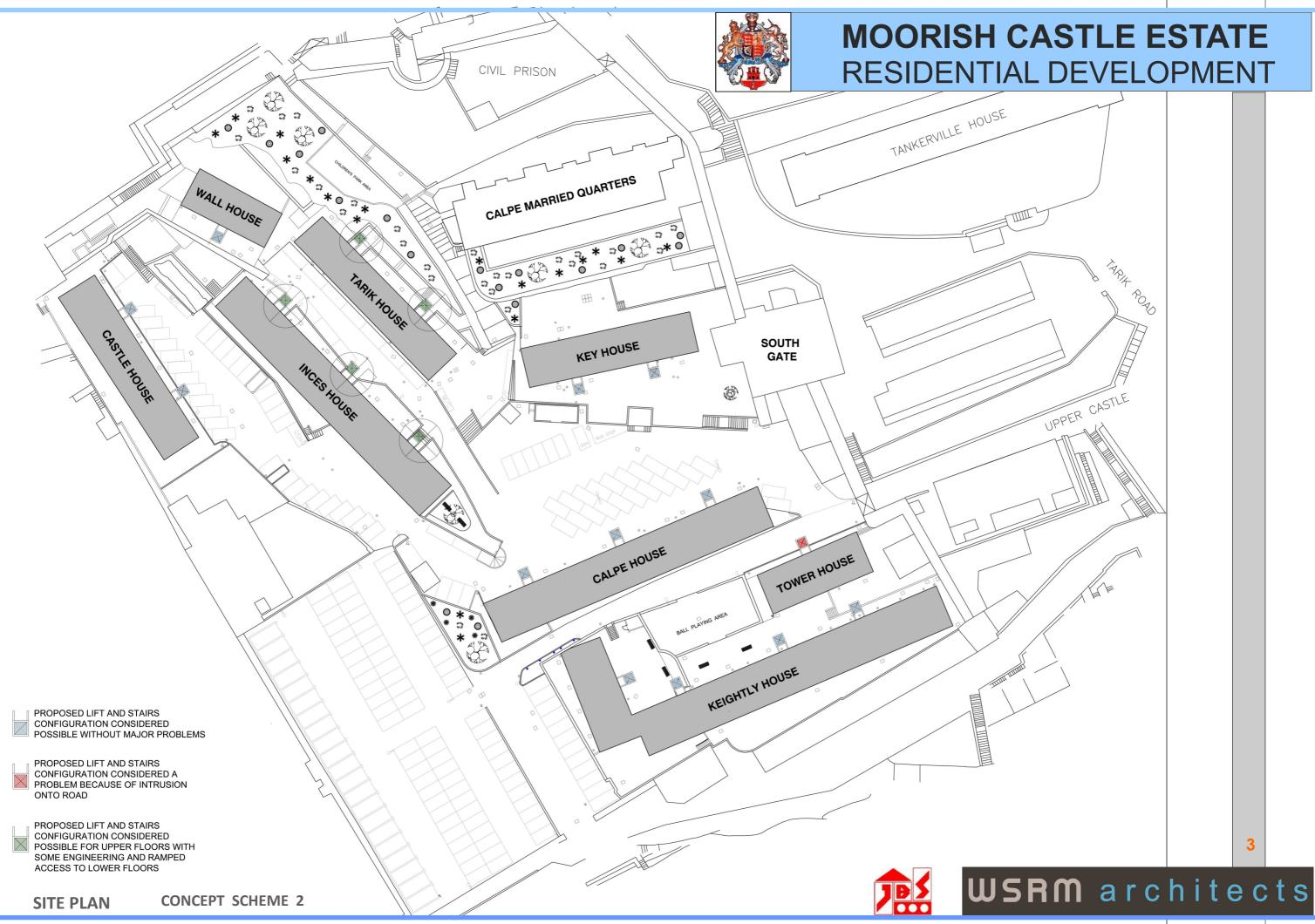
Tel. (350) 200 74547 Fax (350) 200 74583 Email: architects@wsrm.gi Web: www.wsrm.gi



MOORISH CASTLE ESTATE RESIDENTIAL DEVELOPMENT



MOORISH CASTLE ESTATE RESIDENTIAL DEVELOPMENT





MOORISH CASTLE ESTATE RESIDENTIAL DEVELOPMENT

EXISTING VIEW FROM FRONTIER

CONCEPT SCHEME 2

RE

LILIS

-





MOORISH CASTLE ESTATE RESIDENTIAL DEVELOPMENT

PROPOSED VIEW FROM FRONTIER

JBS




HE.

ELAI

-







Ш

THE













FRONT ENTRANCE FAÇADE



MOORISH CASTLE ESTATE RESIDENTIAL DEVELOPMENT

EXISTING 3D PERSPECTIVE VIEW OF TYPICAL BLOCK

WSRM architects

5.1





FRONT ENTRANCE FAÇADE



CONCEPT SCHEME 2

MOORISH CASTLE ESTATE RESIDENTIAL DEVELOPMENT

PROPOSED 3D PERSPECTIVE VIEW OF TYPICAL BLOCK

WSRM architects

5.2



EXISTING 3D ELEVATION OF TYPICAL BLOCK FRONT ENTRANCE FAÇADE





CONCEPT SCHEME 2

MOORISH CASTLE ESTATE RESIDENTIAL DEVELOPMENT



PROPOSED 3D PERSPECTIVE VIEW OF TYPICAL BLOCK FRONT ENTRANCE FAÇADE





CONCEPT SCHEME 2

MOORISH CASTLE ESTATE RESIDENTIAL DEVELOPMENT



EXISTING 3D ELEVATION OF TYPICAL BLOCK REAR FAÇADE





CONCEPT SCHEME 2

MOORISH CASTLE ESTATE RESIDENTIAL DEVELOPMENT



PROPOSED 3D ELEVATION OF TYPICAL BLOCK REAR FAÇADE





CONCEPT SCHEME 2

MOORISH CASTLE ESTATE RESIDENTIAL DEVELOPMENT

